

Highly Robust

TR/TS-65 ZONES 0 1 2 21 22









TR/TS-60 ZONES 1 2 21 22







Battery Level



The TR/TS-6X is a compact, lightweight, ATEX LED torch for use in the most demanding hazardous area workspaces; available as either a right angle or straight model based on application at hand.

> Robust, Reliable and Proven Materials Large Switch

> > 3 Power Modes

Polymer Clip Indicator (TR/TS-65) Flat Back **Ergonomic Design Lanyard Fixings**

LIGHT OUTPUT/DURATION/POWER

- Long life LED light source with up to 330 lm output at source
- Duration at different power levels: up to 7/14/159 hours (TR-65 & TS-65) / up to 12 hours (TR-60 & TS-60)
- 4 x AA alkaline primary cells
- 3 power modes for different light output (TR-65 & TS-65)
- Single power mode (TR-60 & TS-60)
- Balanced spot and fringe optics. Ideal for long range inspection with the powerful spot beam whilst providing sufficient illumination nearby with wide fringe

CERTIFICATION

- ATEX/IECEx Zone 0/21 (TR-65 & TS-65) / Zone 1/21 (TR-60 & TS-601
- T4 temperature class
- IP66 and IP67 water and dust tight

FEATURES

- Battery level indicator (TR-65 & TS-65)
- Beam dip for last 15% of battery life for increased safety
- · Right angled and straight models available
- Robust, reliable and proven materials
- Ergonomic design
- Compact and lightweight
- Large switch (easy to use even when wearing gloves)
- Deep discharge protection
- Highly robust, replaceable polymer clip and flat torch back increases stability when fixed to tunic (right angled models)
- Anti-roll foot (straight models) & flat base (right-angled models) enable easy hands free illumination
- Two lanyard fixings one at each end of the torch (right angle models, straight models have single lanyard fixing)
- Easy maintenance, spare parts available



Both the TR and TS are easy to operate with gloved hands

The TR-65 has an intense spot beam, with a wide angle fringe light

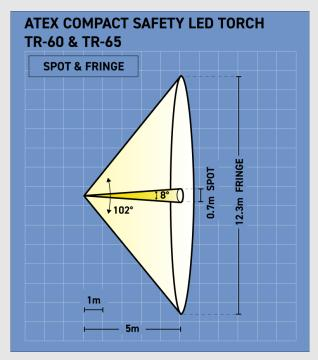


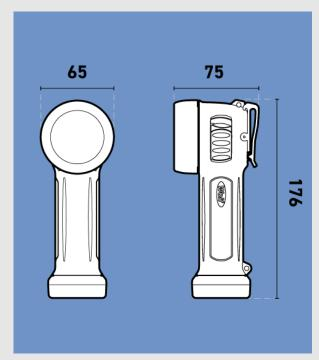
• The flat back on the torch head and robust spring clip keep the torch firmly in place

VERSION: SL094 DF602 ISSUE 9 WWW.WOLFSAFETY.COM

TECHNICAL INFORMATION

LIGHT OUTPUT DIAGRAM





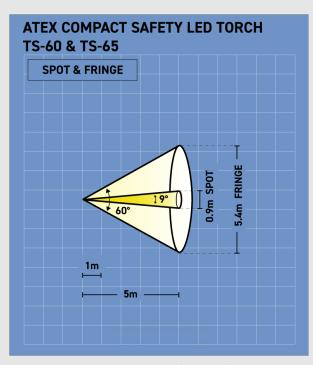
TR-65: 300 lumens Spot Beam (approx 8°) with extra wide angle fringe light (approx 102°).

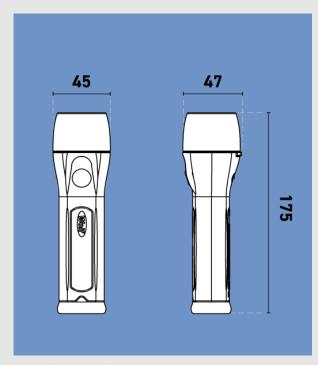
Peak luminous intensity, high power at 1m 17,303 lux, at 5m 692 lux

Peak luminous intensity, low power at 1m 1,148 lux, at 5m 46 lux

TR-60: 200 lumens spot beam (approx 8°) with extra wide angle fringe light (approx 102°).

Peak luminous intensity at 1m 11,525 lux, at 5m 461 lux





TS-65: 330 lumens Spot Beam (approx 9°) with wide angle fringe light (approx 60°).

Peak luminous intensity, high power at 1m 8,460 lux, at 5m 338 lux

Peak luminous intensity, low power at 1m 338 lux, at 5m 32 lux

TS-60: 220 lumens spot beam (approx 9°) with extra wide angle fringe light (approx 60°).

Peak luminous intensity at 1m 6,503 lux, at 5m 261 lux

VERSION: SL094 DF602 ISSUE 9 WWW.WOLFSAFETY.COM

		ATEX COMPACT SAFETY LED TORCH				
PRODUCT REFERENCE		TR-60	TS-60	TR-65	TS-65	
PRODUCT DESCRIPTION		ATEX Right Angle Zone 1 Compact Safety LED Torch	ATEX Straight Zone 1 Compact Safety LED Torch	ATEX Right Angle Zone 0 Compact Safety LED Torch	ATEX Straight Zone 0 Compact Safety LED Torch	
CODE		I M2/II 2G Ex ib I Mb/IIC T3/T4 Gb II 2 D Ex ib IIIB T200°C Db		I M1/II 1G Ex ia I Ma/IIC T3/T4 Ga II 2D Ex ib IIIB T200°C Db		
TYPE OF PROTECTION		'ib' intrinsic safety		'ia' intrinsic safety		
AREA OF CLASSIFICATION (GAS)		Zones 1 & 2 Gas Groups IIA, IIB IIC		Zones 0, 1 & 2 Gas Groups IIA, IIB IIC		
TEMPERATURE CLASS (GAS)		T4 + T3 (depending on cells)				
AREA OF CLASSIFICATION (DUST)		Zones 21 & 22 Dust Groups IIIA and IIIB				
MAX. SURFACE TEMP. (DUST)		T200°C				
AMBIENT TEMPERATURE		-30°C to +40°C				
CERTIFICATE		ATEX Baseefa11ATEX0236 IECEx BAS 11.0116				
ENCLOSURE		Impact Resistant Thermoplastic, Chemical Resistant				
BASE + LENS RING		Shock Absorbing Elastomer				
LENS		Polycarbonate		Toughened Glass	Polycarbonate	
ВЕАМ ТҮРЕ		Spot with Fringe				
LIGHT SOURCE	ТҮРЕ	High Power LED				
	оитрит	200lm	220lm	High Power 300lm / Medium Power 150lm / Low Power 30lm	High Power 330lm / Medium Power 165lm / Low Power 33lm	
	LIFE	10,000+ hrs				
POWER SOURCE	PART NO.	4 x AA cells (LR6)				
	ТҮРЕ	4 x LR6 Primary Cells to IEC 60086				
	VOLTS	4 x 1.5v				
LOW BATTERY INDICA- TOR	RED LED	No		,	Yes	
	LOW BATTERY BEAM DIP	Yes				
LOW VOLTAGE CUT OFF		Yes				
LIGHT DURATION		Up to 12 hours				
INGRESS PROTECTION			IP66	+ IP67		
WEIGHT (INC. CELLS)		330g	250g	330g	250g	

All information has been gathered under laboratory conditions, the user must regard the values given as approximate. Changes may be made to the above specification without notification, details are available on request.



Wolf Safety Lamp Company Saxon Road Works, Sheffield S8 0YA, UK

T: +44 (0) 114 255 1051 E: info@wolfsafety.com





VERSION: SL094 DF602 ISSUE 9 WWW.WOLFSAFETY.COM